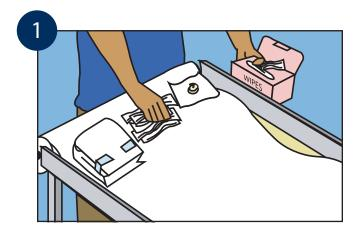
Diapering

This poster is based on *Caring for Our Children, 4th Edition*, a publication of the American Academy of Pediatrics, American Public Health Association, and the National Resource Center for Health and Safety in Child Care and Early Education. It was created by CCA Global with guidance from the PA Chapter of the AAP.



Cover surface with disposable paper.

Remove from containers and place on diapering surface **away from child's reach**:


- Wipes
- Clean diaper
- Dab of diapering cream on facial tissue
- Plastic bag for soiled clothes
- [Put on gloves if using]



Place child on diapering surface. Always keep a hand on the child.



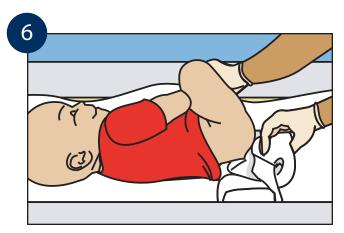
Unfasten diaper but keep soiled diaper under child's bottom.



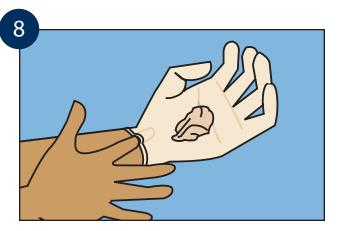
Remove bottom clothing including shoes & socks if feet cannot be kept from contacting soiled skin or surfaces. [If clothing is soiled, remove and place in plastic bag.]



Lift child's legs and clean skin from front to back. Use fresh wipe each time.



Put soiled wipes in soiled diaper or directly into a hands-free, plastic-lined can. Then, dispose of soiled diaper in the handsfree can.



Remove gloves. Dispose in hands-free can.



If paper is soiled, use corner to fold clean side of paper back under child's cleaned bottom.



Use separate fresh wipe on adult's and child's hands. Dispose in hands-free can.



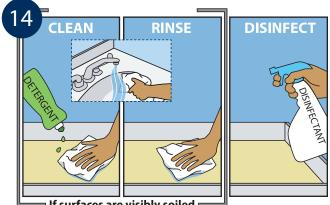
Put clean diaper under child's bottom. [If using diaper cream, apply with facial/ toilet tissue or glove, then discard in handsfree can.]



Fasten diaper and dress child.



Wash child's hands at sink.*



If surfaces are visibly soiled







Return child to supervised area.

- A. Dispose of changing table paper.
- B. If diapering surfaces are visibly soiled:
 - Clean surfaces with detergent, water and paper towels.
 - Rinse surfaces with water.
- C. Wet all diapering surfaces with disinfectant solution.
- D. Leave solution on for required contact time.

WASH HANDS*

If diapering surface is wet after required contact time, dry with clean paper towel before next change.

* If hands are not visibly soiled, alcohol-based hand sanitizers are OK for adults and children over 24 months.

Record in Daily Report form for family:

- Time of diaper change
- **Diaper contents** •
- Any problems such as loose stool, skin irritation, etc.

With proper citation and copyright, this poster may be reproduced for distribution to, and education of child care professionals; it may not be reproduced for resale. For framed or ready-to-hang versions of this poster, contact Posters@CCAForSocialGood.com.